







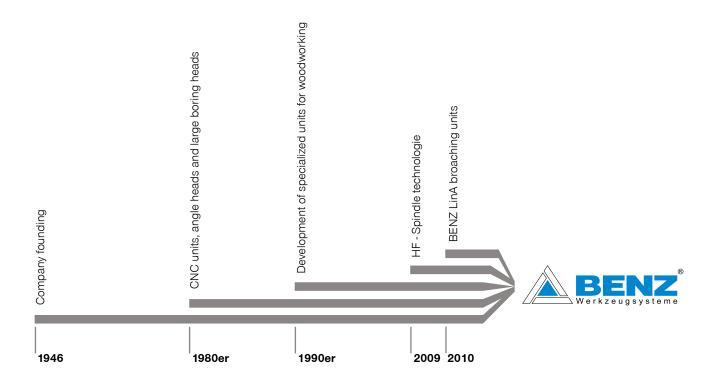


AT BENZ GMBH WERKZEUGSYSTEME, OUR MAXIM, INNOVATION, PRECISION, PASSION, IS FAR MORE THAN JUST A MARKETING FORMULA. RATHER, IT DESCRIBES THE CORE GOALS OF OUR BUSINESS WHILE ALSO OUTLINING THE REASONS WHY WE HAVE BEEN ABLE TO COMPETE IN THE MARKET SUCCESSFULLY WITH TOOL SYSTEMS FOR WOODWORKING, METAL MACHINING AND COMPOSITE MATERIAL PROCESSING FOR MORE THAN 30 YEARS.

INNOVATIONS ARE IMPORTANT TO US. BUT WE ALSO RECOGNIZE THAT THEY CAN BE SUCCESSFUL ONLY IF THEY PRECISELY MEET THE NEEDS OF OUR CUSTOMERS. THIS IS WHY WE HAVE MAINTAINED A STRICT FOCUS ON OUR CUSTOMERS FOR MANY YEARS. WE ENSURE THAT OUR DEVELOPMENTS AND INNOVATIONS SIMPLIFY YOUR PRODUCTION PROCESSES AND LOWER YOUR MANUFACTURING COSTS - AND ULTIMATELY IMPROVE YOUR COMPETITIVENESS AS A RESULT.



BENZ GMBH WERKZEUGSYSTEME



BENZ PRECISION PRODUCTS PROVIDE REFINED SOLUTIONS, INNOVATIVE TECHNOLOGY AND THE HIGHEST LEVEL OF QUALITY. WHAT IS THE SECRET TO THIS SUCCESS?

OUR EMPLOYEES AND THEIR INVALUABLE EXPERTISE MAKE THE DIFFERENCE.

Innovation. With an eye on what is currently within the bounds of feasibility, we strive to always make use of innovative technologies. And we keep in close contact with our customers to ensure we already know today what our customers will need tomorrow.

Technical progress is ingrained into our very identity, which means you can always find smart, detailed solutions in our product range.

Precision. We ensure our products have the highest level of precision and reliability. This is vital in our industry. Our customers also rely on absolute precision during production—and need to be able to put all their trust in us. But production is not the only area where we strive for precision. We also seek minimal tolerances and maximum accuracy in other areas as well—from development to sales to delivery.

Passion. BENZ precision products are composed of a vast array of different individual parts. They are the result of great care that starts in the design phase and even includes the selection of raw materials. Primarily, however, they are the expression of our employee's experience and passion to do good work. We are tool specialists through and through and we are willing to move mountains to reach the perfect solution and to ensure the satisfaction of our customers.

PRODUCT GROUPS

TOOLING AND MACHINE TOOLING TECHNOLOGY

TOOLING TECHNOLOGY

















LIVE TOOLS/ TOOL HOLDERS

- + Radial heads 90°
- + Radial heads ≠ 90°
- + Axial heads
- + Swivel heads
- + Multi-spindle heads
- + Broaching units
- + Rotating tool holders
- + Static tool holders

Components. Our comprehensive tool concepts for turning centers and milling centers are ideal for nearly every application. Providing a technological advantage is our goal.

Specific to the customer. Our modular approach enables customized configurations.

Systems. We develop special customer-specific tools for OEM and end customers on request.

EXCHANGEABLE UNITS

- + Angle heads 90°
- + Angle heads ≠ 90°
- + Swivel heads
- + Multi-spindle heads
- + Broaching units
- + High-speed spindles

Knowledge and experience. Our knowledge of the metalworking industry and decades of development partnership make us ideal for new tasks anywhere in the world.

Components. We deliver a vast array of standard components from stock and develop innovative, customized systems for OEM and end customers.

Variety. Whether in machining centers in the automotive, aerospace or wind energy industries, units from Benz can be used anywhere. Numerous customers choose us as their systems and innovation partner.

EXCHANGEABLE UNITS

- + Angle heads 90°
- + Swivel heads
- + Multi-spindle heads
- + Multi-axis heads
- + Sanding units
- + Floating head units

For any application. Cost-effectively process and machine wood, composites and aluminium: We provide series production angle heads for drilling, milling, sawing and grinding in addition to other units for special applications.

From basic to high-end. Benz units are available in a variety of performance classes, making them ideal for everything from light machining to high-performance continuous operation.

Systems. We have the solution for your special applications: Customized Benz units for machining centers. Put us to the test!

MACHINE TOOLING TECHNOLOGY











MULTI-SPINDLE HEADS AND LARGE DRILL HEADS

- + Large angle heads
- + Large drill heads
- + XXL multi-spindle heads

Development partner. We accompany you from brainstorming to inspection of the final machine, always to your expectations. Our assortment ranges from compact heads to XXL units.

Systems. Benz stands for high-end solutions in the fields of machine tooling technology, specialty solutions, custom assemblies and mechanical modules. We manufacture and configure multiple-spindle and large-angle heads as well as large drill heads.

Components. Attachment units complete our range.

SYSTEM TECHNOLOGY

- + Multiple-spindle drill heads
- + Motor spindles
- + Motors
- + 5-axis technology
- + C-axes
- + Swivel axes
- + Rotary distributors
- + Z-axes

Components. Our range includes standard products in an assortment of shapes and sizes.

The perfect addition. Our system additions provide you with even more efficiency. Perfect your existing solutions with Benz products!

Systems. We develop the technology of tomorrow. Your individual requirements for the efficiency of your machine tools and the suitability of the tools in use provide our benchmark for new, innovative solutions.

SERVICE

- + Repair service
- + ExpressService
- + Customized crash package
- + Preventive maintenance
- + Spare part management
- + Global service
- + Service hotline

Do not lose a second. Speed is the order of the day when unexpected breakdowns occur. Our service center ensures Immediate assistance around the world. We ensure your machine has as little downtime as possible.

Service quality. We guarantee top service quality reflecting our expertise as a manufacturer.

Foresight. We go one step further: Preventive maintenance, customized crash packages and our spare part management service ensure you have the best setup to face any emergency. We look to the future to keep you at your peak.

TOOLING AND MACHINE TOOLING TECHNOLOGY

EXCHANGEABLE UNITS
LIVE TOOLS
MULTI-SPINDLE HEADS AND LARGE DRILL HEADS
SYSTEM TECHNOLOGY

BENZ MODULAR QUICK CHANGE SYSTEMS IN OVERVIEW





BENZ MODULAR QUICK CHANGE SYSTEMS

BENZ SOLIDFIX® BENZ CAPTO™

1 Page 8



ADAPTER+ACCESSORIES

NAVIGATOR

4 Page 18



ACCESSORIES COLLET CHUCK

7 Page 34



BENZ SOLIDFIX® SYSTEM DESIGN

2 Page 10



BENZ SOLIDFIX® TOOL ADAPTER

5 Page 22



ACCESSORIES

WRENCHES + **MISCELLANEOUS**

8 Page 38



BENZ CAPTO™ SYSTEM DESIGN

3 Page 14



BENZ CAPTO™ TOOL ADAPTER

6 Page 32



1

BENZ MODULAR QUICK CHANGE SYSTEMS

BENZ SOLIDFIX® AND BENZ CAPTO™

► CHALLENGE: REDUCTION OF SET-UP TIME AND PROCESS OPTIMIZATION

An investment worth making

Beside higher rpms and higher accuracy the reduction of set up and machine down times is the main focus in the manufacturing industry. An important success factor is the integration of a modular tool interface.


The basic principle and the biggest advantage of modular tooling systems is that tools can be pre-set, set up and be ready for use on the machine by the operator, all while he is already in the process of machining other parts. The pre-set adapters then can be changed in a flash in the machine.

You as the customer increase the valuable production time of your machine while at the same time saving costs: Due to the modular design only the adapters are being changed - the base tool holder stays in the machine. This reduces the necessity of buying additional tools to a minimum.

With BENZ Solidfix® and BENZ CAPTO $^{\text{TM}}$ you have tow of the most advanced and sophisticated modular quick change sytems available to you.



Equipment-Investment comparison modular tool systems with non modular



ABOUT THE PRODUCTS

FIELD OF APPLICATIONS

BENZ Solidfix® and BENZ CAPTO™

Are you looking for a quick change system that can be used in all areas of your production? The modular Quick Change Systems made by BENZ can be used in Live Tools as well as right angle heads, even Multi-spindle heads. BENZ Solidfix[®] and BENZ CAPTO™ are not only suited for large batch manufacturing but are especially cost effective when machines have to be re-tooled frequently due to manufacture of small lots or specialty parts. You save time and money.

Can be used on all common

lathes

- turning-/milling centers
- machining centers
- transfer lines

APPLICATION







SYSTEM BENEFITS







BENZ CAPTO™ tool holding fixture

BENZ[®] Werkzeugsysteme

modular design

via basic tool and exchange unit with various tool holders

minimize setup- and nonproductive time

via change of the pre-set tool within seconds

much lower investment

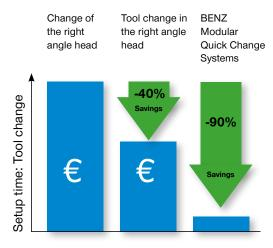
as the basic tool stays on the machine and only the adapters are changed in total fewer basic tools are needed

simple handling

by one-hand operation, without special tools

operator safety

tool cannot fall out



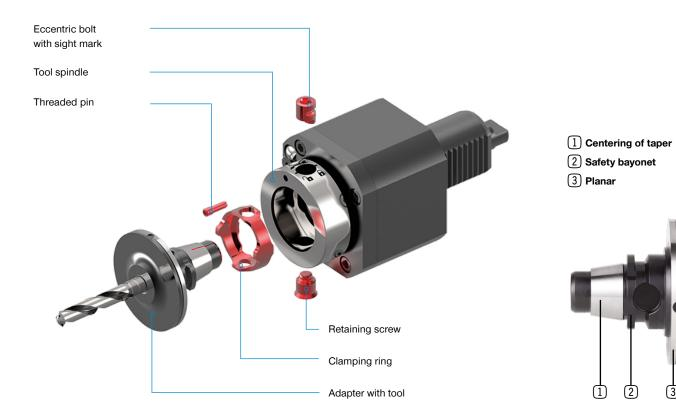
► Reduce setup time = Save costs

Long machine standstill times arise for a tool change where the complete unit is taken out of the machine. By changing the cutting tool directly on the unit, setup times can already be reduced by 40%. The optimum can be achieved with modular quick-change systems. Here the cutting tool is measured outside of the machine in the presetting device. Replacing the adapter therefore only requires a few seconds. You save 90% of your original setup costs! You also reduce your reject rate as the first part is already a good part.

MODULAR QUICK CHANGE SYSTEM

BENZ SOLIDFIX®

SYSTEM DESIGN



▶ ABOUT BENZ SOLIDFIX®

FIELD OF APPLICATIONS

User friendly, stable and very precise

By combining taper concentricity with no backlash with an extremely large planar surface, combined with high torque, BENZ Solidfix® offers a maximum in stability and rigidity, which is even capable of withstanding the demands of milling. The high torque transmission and the highest possible rpms also stress the effectiveness. This is supported by a special clamping mechanism which works centrally, without lateral forces, which in combination with the compact, highly precise components used achieves optimal values for concentricity, rigidity and accuracy in repeatability. Because of its compact design the system is ideal for tools with internal cooling.



	Technical data		
	T*	Wrench	Recommended
Size	[Nm]	size	VDI combination * *
S1	25	SW 3	VDI 20
S2	50	SW 4	VDI 25
S3	100	SW 5	VDI 30
S4	200	SW 6	VDI 40
S 5	400	SW 6	VDI 50

^{*}transmittable torque of interface

^{**} clamping system also for comparable BMT/CDI tools

PRODUCT BENEFITS



All aces in one hand

Performance

- compact design
- large planar contact surface
- high rigidity (milling capable)
- high transmission of torque
- high speed (balancing-neutral design)

Precision

- ▶ high concentricity: < 5 µm auf 30 mm
- high repeatability
- central, cross-force-free transmission of forces
- play-free centering of taper

Handling

- quick change, change in < 20 seconds</p>
- one-hand operation
- simple handling without the need of special tools
- resistance controlled clamping (180°) no need to observe torque
- ejection feature

Safety

- securing device via safety bayonet
- self-locking clamp function
- avoidance of operating errors
- ▶ fullfills machinery directive 2006/42/EG



Video




► BENZ Solidfix® - in use

Scan the adjacent QR code with a smartphone and see a demonstration of BENZ Solidfix $^{\circ}$ in action. Alternatively, you can visit our YouTube channel to view the video: www.youtube.com/BENZWerkzeugsysteme

MODULAR QUICK CHANGE SYSTEM

BENZ SOLIDFIX®

▶ TOOL CHANGE



Step 1: Familiarize yourself with the system

In order to change an adapter in the angle head/live tool the operation unit needs to be in a loose position.



Loose position:

Marking is sitting on open lock



Clamped position:

Marking is sitting on closed



Step 2: Inserting the adapter

Insert the adapter into the tool spindle. The adapter cannot fall out due to a special safety mechanism which holds the tool in place, even if not clamped yet. This prevents injuries during set up of the tools in the machine.



Step 3: Resistance controlled clamping

The modular quick change system BENZ Solidfix® can be operated with just one hand without any special tools - a standard hex key is sufficient. By simply turning the clamping screw 180 degrees (up to its end position) the tool adapter (meaning the tool) is clamped.



Step 4: Loosening and changing the adapter

After loosening the locking mechanism with a hex key and turning the tool adapter 90 degrees (a bayonet style safety mechanism prevents the tool from falling out after opening the lock) the adapter can be removed. A specialized eject feature ensures that the adapter does not get stuck in the spindle. The tool change can be done in less than 20 seconds.

► APPLICATION EXAMPLE

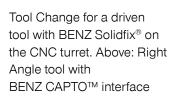
MACHINING CENTER




Tool change for an angle head with BENZ Solidfix®.

► APPLICATION EXAMPLE

CNC LATHE TURRET





MODULAR QUICK CHANGE SYSTEM

BENZ CAPTOTM

SYSTEM DESIGN



Polygon spindle

Clamping mechanism

Adapter with tool

Actuation unit

- 1 Positioning groove
- 2 Polygon
- 3 Planar surface



▶ ABOUT BENZ CAPTO™

FIELD OF APPLICATIONS

Increase of efficiency and machining quality

The modular quick change system BENZ CAPTO™ guarantees an extremely compact desgin by being integrated into the spindle. Special clamping kinetics for clamping forces are noticeably below the required range of ISO/DIS 26623-2. BENZ CAPTO™ can be used for milling, drilling and turning, with up to 100 bar coolant pressure. The system is especially suited for heavy duty milling and machining.

SYSTEM OVERVIEW

	Technical data		
	Т	Wrench	Recommended
Size	[Nm]	size	VDI combination * *
C3	320	SW 6	VDI 30
C4	580	SW 8	VDI 40
C5	1000	SW 10	VDI 50
C6	2000	SW 12	VDI 60

^{*}transmittable torque of the polygon

^{* *} clamping system also for comparable BMT/CDI tools

PRODUCT BENEFITS



All aces in one hand

Performance

- compact design/short implementation
- special clamping kinetics for clamping forces are noticeably below the required range of ISO/DIS 26623-2
- pressure of coolant up to 100 bar
- ideal for heavy milling

Precision

- stability and rigidity with high flexibility at the same time
- compact shape guarantees high cutting speeds and surface quality

Handling

- fast tool change with additional locking mechanism (ratcheted)
- optically visible clamping position 100°
- > starting torque: 50 Nm (C4)

Safety

- from 75 degrees onwards the clamping process is already so secure that the tool can be used in production
- visual markings > correct clamping of the tool is easily seen
- additional safety function > prevents uncontrolled falling out of the tool holder



Video



BENZ CAPTO™ - in use

Scan the adjacent QR code with a smartphone and see a demonstration of BENZ CAPTO™ in action. Alternatively, you can visit our YouTube channel to view the video: www.youtube.com/BENZWerkzeugsysteme

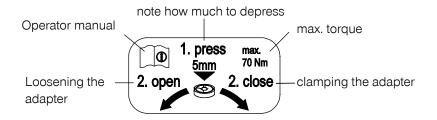
MODULAR QUICK CHANGE SYSTEM

BENZ CAPTOTM

▶ TOOL CHANGE



► Step 1: Familiarize yourself with the symbols





▶ Step 2: Cleaning of tool holder with compressed air

Clean the tool insert. Please note: Only clean around the edges of the Polygon. Never blow air centrally into the clamping mechanism!





Step 3: Inserting the adapter

Inserting the adapter into the tool holder (in release position). The adapter is held in the base by a locking mechanism.



The locking mechanism holds the tool in the base



Step 4: Loosening and changing the adapter

Align the marks on the adapter and the tool insert. The adapter is held in the base by a locking mechanism.

Note: this step is only necessary for Live Tools. Static BENZ CAPTO™ tools have a fixed polygon position.

► TOOL CHANGE



Step 5: Clamping of the adapter

To do this press the mechanism and at the same time rotate by approx. 100 degree clockwise in the "close" direction. Optimal clamping force is achieved when applying the recommended torque. The tool is already clamped securely as soon as a 75 degree angle is achieved.




Step 6: Loosening the adapter

After machining you can loosen the adapter by pressing the mechanism and at the same time rotating counterclockwise in the "open" direction. The adapter will be held in the tool after loosening until you take it out.

Note for clamping and un-clamping: for static Benz CAPTO $^{\text{TM}}$ tools it is sufficient to simply rotate, no pressure needs to be applied.

SAMPLE APPLICATION

QUICK CHANGE



Tool Change for a driven tool with Modular Quick Change System BENZ CAPTO™.

17

ADAPTER + ACCESSORIES

NAVIGATOR

BENZ SOLIDFIX®



COLLET CHUCK

8° Type ER

22



WELDON

for parallel shanks DIN 1835B

22



WHISTLE-NOTCH

for parallel shanks DIN1835E

23

MILLING ARBOR

24



COLLET CHUCK

with TER-shrinking collet

24

SHRINK FIT CHUCK

26



SCREW-IN MILL CUTTER

Basic holder

26



HYDRO CLAMPING CHUCK

26



SQUARE SHOULDER /
PLUNGE MILL CUTTER 27



TEST MANDREL

27



MASTER SHANKS

VDI DIN 69880 / HSK Form A ISO 12164 SK DIN 69871 AD

MOUNTING BLOCK

28



REDUCING SLEEVE

29

27



BLANK

29



CLOSING PLUG

29



TAPER CLEANER

BENZ Solidfix® / Collet chuck

29

► Further adapters (such e.g. Softsynchro, BENZ Solidfix® static, MQL-capable adapter) upon request.

Please contact our Customer Support Team.

BENZ CAPTO™



COLLET CHUCK

8° Type ER



WELDON

for parallel shanks DIN 1835B

32



MILLING ARBOR

33



BLANK

33



CLOSING PLUG

33



TAPER CLEANER

BENZ CAPTO $^{\mathsf{TM}}$

33

COLLET CHUCK



CLAMPING NUT

35



SEAL RING

36



COLLET CHUCK

36

MISCELLANEOUS



WRENCH

39



KEY BLOCK

41



INSERT, BASE HOLDER

41

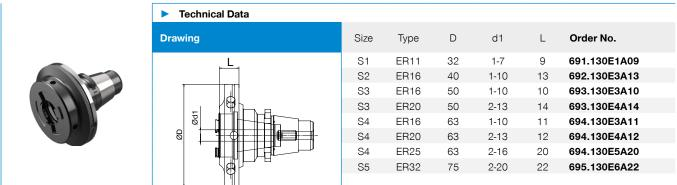
BENZ SOLIDFIX® TOOL ADAPTERS



21

BENZ SOLIDFIX® TOOL ADAPTERS

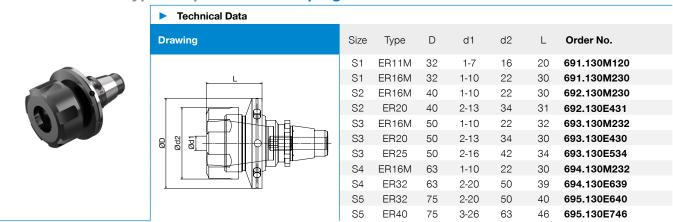
Collet Chuck 8° Type ER | internal clamping nut



Note - Collet not included in scope of supply

Accessories Page 34

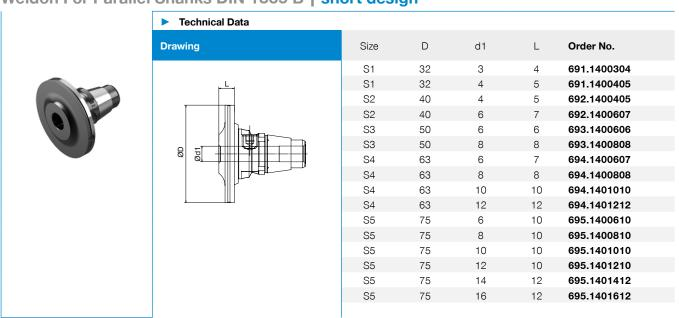
Collet Chuck 8° Type ER | external clamping nut



Note - Collet not included in scope of supply

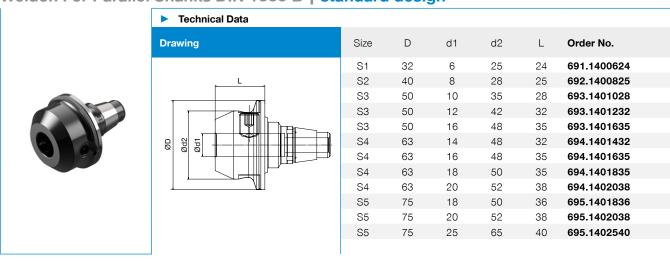
Accessories Page 34

Weldon For Parallel Shanks DIN 1835 B | short design



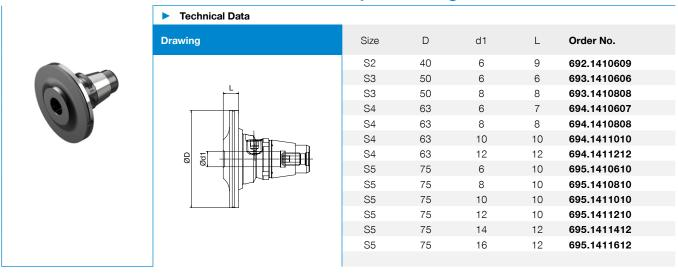
shortest possible design (length = L)

Weldon For Parallel Shanks DIN 1835 B | standard design



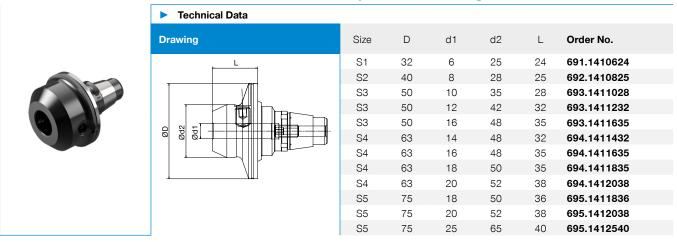
shortest possible design (length = L)

Whistle Notch For Parallel Shanks DIN 1835 E | short design



> shortest possible design (length = L)

Whistle Notch For Parallel Shanks DIN 1835 E | standard design

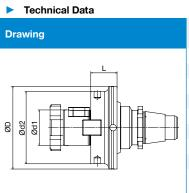


shortest possible design (length = L)

BENZ SOLIDFIX® TOOL ADAPTERS

Milling Arbor

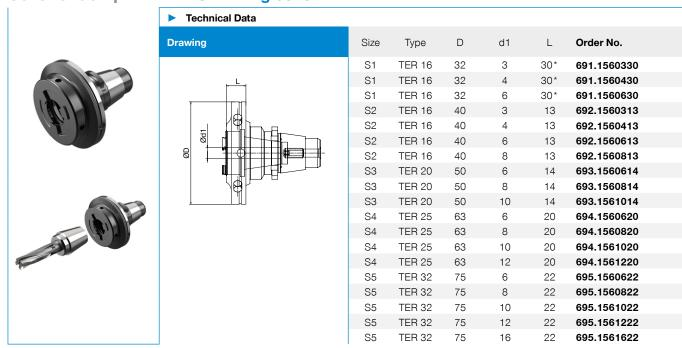




Size	D	d1	d2	L	Order No.
S2	40	16	34	11	692.2311611
S3	50	16	34	12	693.2311612
S3	50	22	48	14	693.2312214
S4	63	16	34	14	694.2311614
S4	63	22	48	14	694.2312214
S4	63	27	55	14	694.2312714
S5	75	22	48	12	695.2312212
S5	75	27	55	14	695.2312714
S5	75	32	62	15	695.2313215

Accessories Page 40

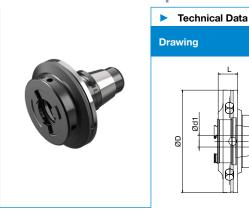
Collet Chuck | with TER-shrinking collet



- Partner Goldring-Werkzeuge
- Scope of supply: Ultra-precision collet with TER-collet chuck
- MQL-capable adapter on request
 - * Size S1: Utilization of a collet chuck with external mini nut



Ultra-Precision Collet | for TER-collet chuck

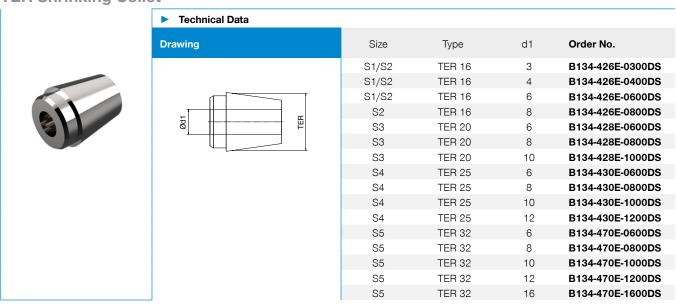


Order No.	L	d1	D	Туре	Size
691.130M230UP	30	1-10	32	ER 16M	S1
692.130E3A13UP	13	1-10	40	ER 16	S2
693.130E4A14UP	14	2-13	50	ER 20	S3
694.130E5A20UP	20	2-16	63	ER 25	S4
695.130E6A22UP	22	2-20	75	ER 32	S5

 UP-collet chucks: differ versus standard collet chucks by being extremely precise for high speed machining

i Accessories Page 34

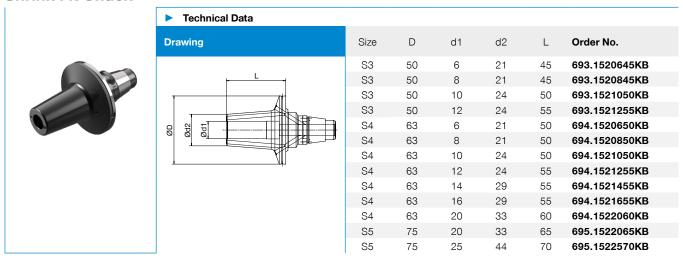
TER-Shrinking Collet



alternative collet chuck sizes

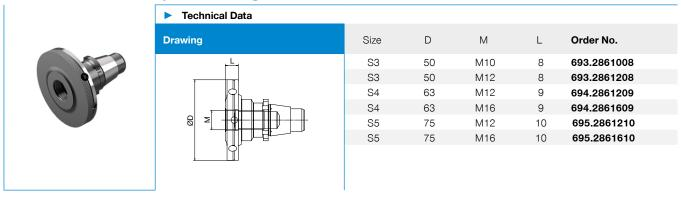
BENZ SOLIDFIX® TOOL ADAPTERS

Shrink Fit Chuck



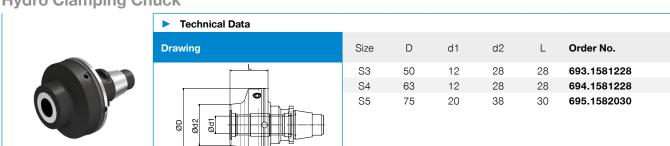
- one piece shrink fit chuck
- coolant centrally or via hole in the sleeve (without coolant holes on request)
- MQL shrink fit chuck on request

Screw-In Mill Cutter | short design



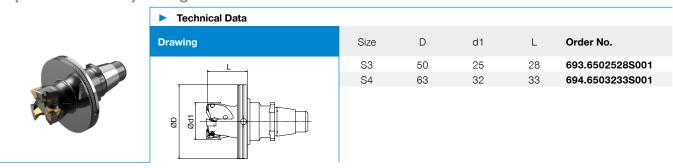
Basic holder fits all standard threaded arbors (e.g. Seco, Kennametal...)

Hydro Clamping Chuck



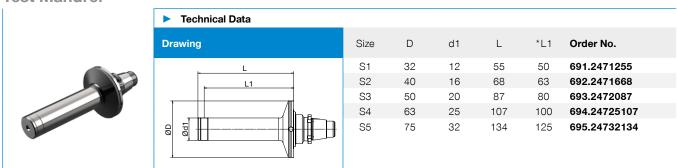
Version two-part with Hydrostar-insert on request

Square Shoulder / Plunge Mill Cutter



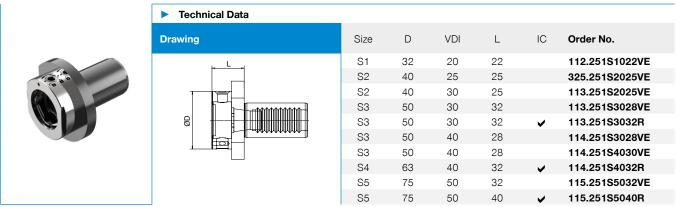
- Cooperation with
- ph HORN ph
- indexable inserts not included in scope of supply / Can be supplied by Paul Horn GmbH (Type DA32)

Test Mandrel



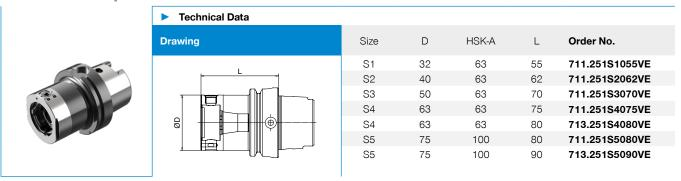
- Scope of supply: case with test certificate
 - *Measuring point

Master Shank | VDI



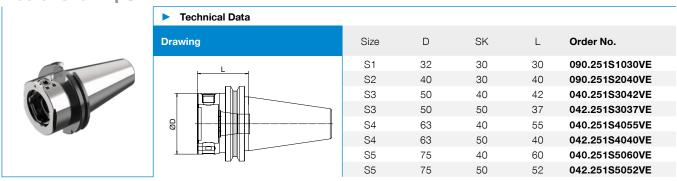
BENZ SOLIDFIX® TOOL ADAPTERS

Master Shank | HSK



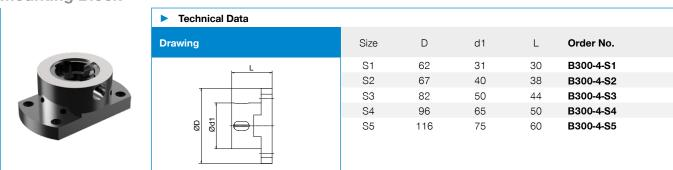
Internal coolant ready (coolant supply transfer needed)

Master Shank | SK



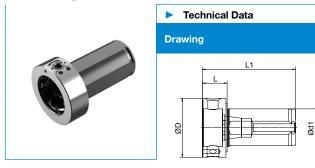
Internal coolant ready (precision pull stud)

Mounting Block



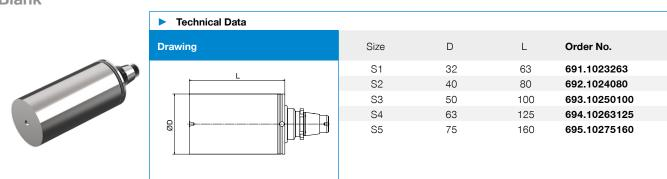
Note - no integrated clamping mechanism

Reducing sleeve



Used for boring bars or combination holders

Blank



Size

S2

S3

S4

D

40

50

63

d1

25

32

40

L

17

21

22

L1

65

79

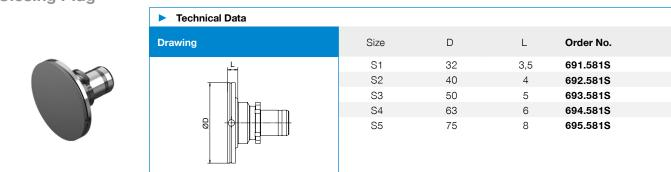
94

Order No. B570-25S2

B570-32S3

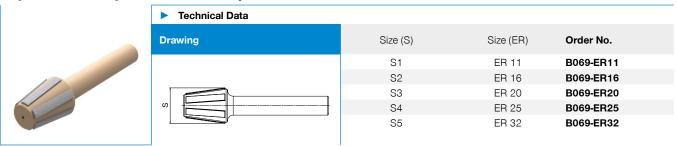
B570-40S4

Closing Plug



made of steel

Taper Cleaner | BENZ Solidfix®/ Collet Chuck

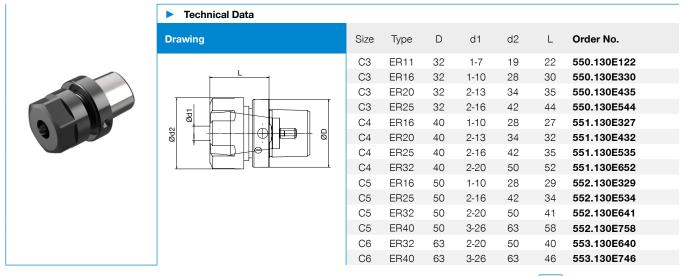


BENZ CAPTO™ **TOOL ADAPTERS**



BENZ CAPTO™ TOOL ADAPTERS

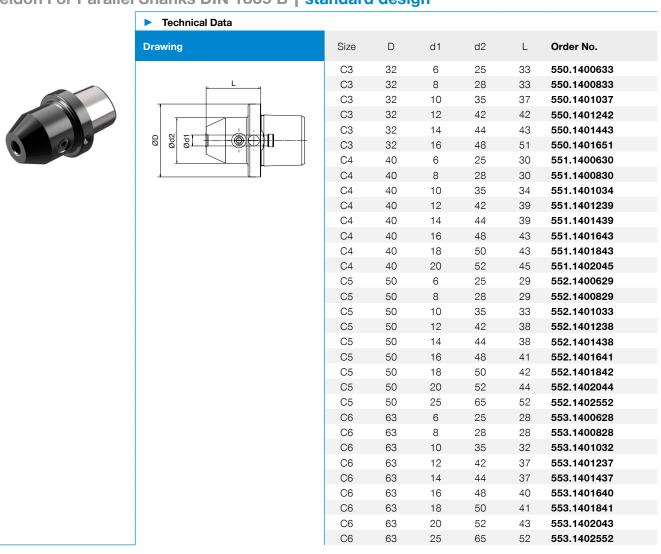
Collet Chuck 8° Type ER | external clamping nut



without gripper groove

Accessories Page 34

Weldon For Parallel Shanks DIN 1835 B | standard design



without gripper groove

Milling Arbor



Technical Data				
Drawing				
00d1	00			

Size	D	d1	d2	L	Order No.
C3	32	16	34	13	550.2311613
C3	32	22	48	17	550.2312217
C4	40	22	48	16	551.2312216
C4	40	27	51	19	551.2312719
C5	50	27	55	11	552.2312711
C5	50	32	62	22	552.2313222
C6	63	27	63	11	553.2312711
C6	63	32	63	16	553.2313216

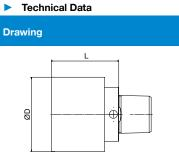
i

Accessories Page 40

without gripper groove

Blank

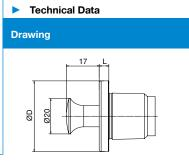




Order No.	L	D	Size
550.1024750	50	47	C3
551.1025763	63	57	C4
552.1027267	67	72	C5
553.1029267	67	92	C6

Closing Plug



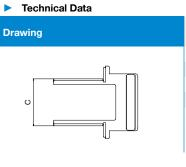


Order No.	L	D	Size
550.581S	5	32	C3
551.581S	5	40	C4
552.581S	6	50	C5
553.581S	7	63	C6

made of steel

Taper Cleaner | BENZ CAPTO™



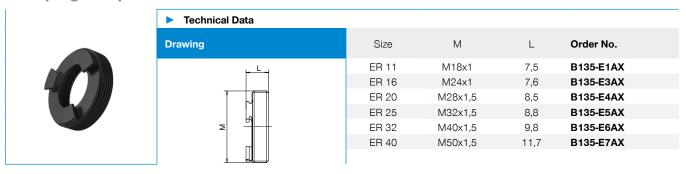


Size (C)	Order No.
C3	B069-C3
C4	B069-C4
C5	B069-C5
C6	B069-C6
C8	B069-C8

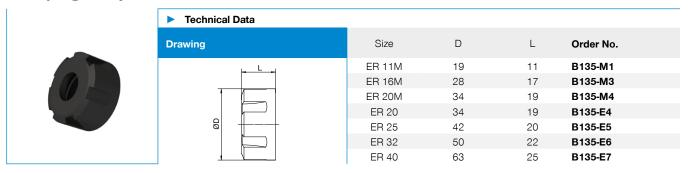
COLLET CHUCK ACCESSORIES



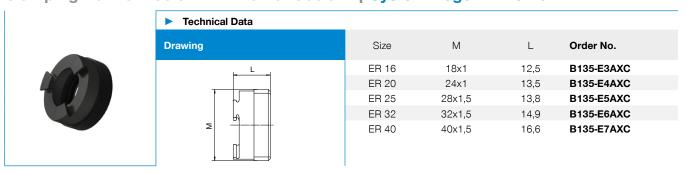
Clamping Nut | internal



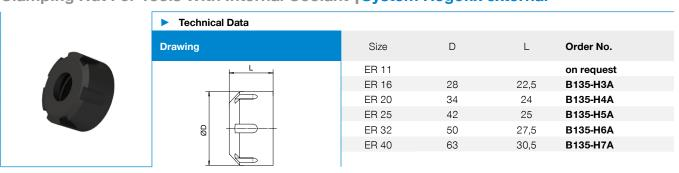
Clamping Nut | form D+E



Clamping Nut For Tools With Internal Coolant | System Regofix internal

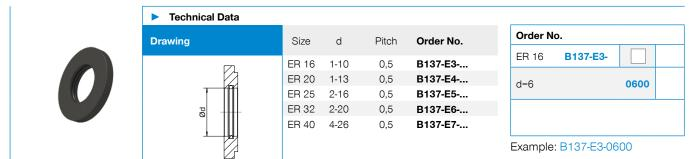


Clamping Nut For Tools With Internal Coolant | System Regofix external



COLLET CHUCK ACCESSORIES

Seal Ring



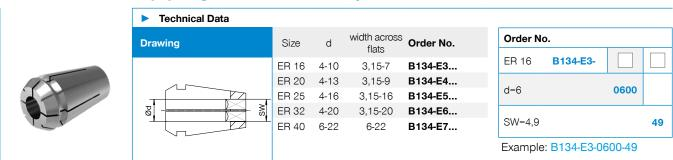
Inserted seal can be up to 0,5 mm smaller than nominal range d

Collet Chuck | Regofix Form B

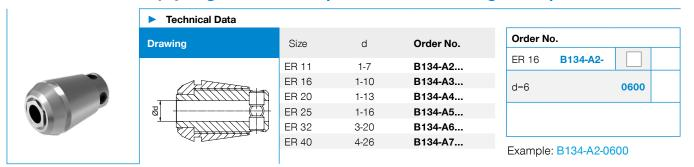


- ¹ Collet chuck clamping can be up to 0,5 mm smaller than nominal range d
- ² Collet chuck clamping can be up to 1 mm smaller than nominal range d

Collet Chuck For Tap | Regofix with internal square section



Collet Chuck For Tap | Regofix external square section with length compensation



ORDER SAMPLE Order No. B137-HOW TO ORDER CORRECTLY ER 32 **E**6 Get the right order ø 8-8,5 mm 0850 no. according to this system:

37

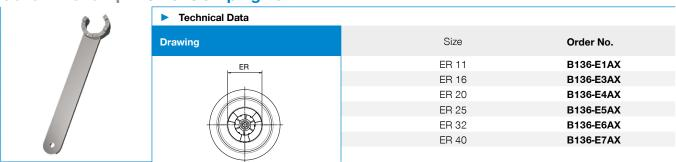
WRENCHES ACCESSORIES



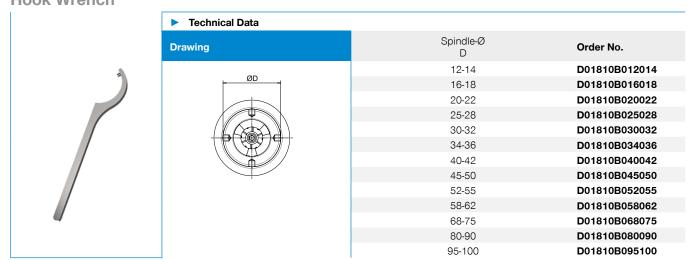
Collet Wrench | external clamping nut

	► Technical Data		
	Drawing	Size	Order No.
	ER	ER 11M	B136-M1
		ER 16M	B136-M3
		ER 20M	B136-M3
		ER 20	B136-E4
		ER 25	B136-E5
		ER 32	B136-E6
		ER 40	B136-E7

Collet Wrench | internal clamping nut

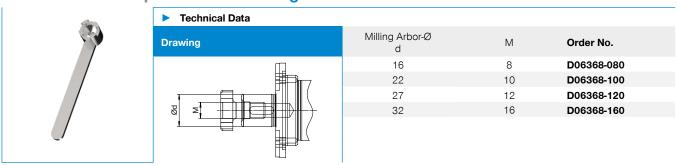


Hook Wrench

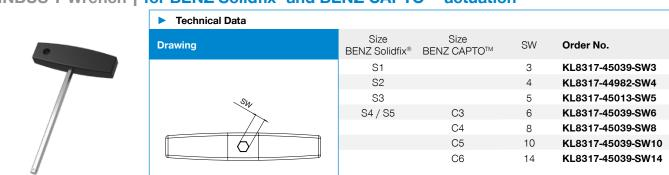


WRENCHES ACCESSORIES

Wrench DIN 6368 | for cutter retaining screws

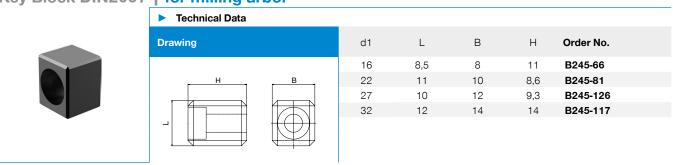


INBUS T-Wrench | for BENZ Solidfix® and BENZ CAPTO™ actuation

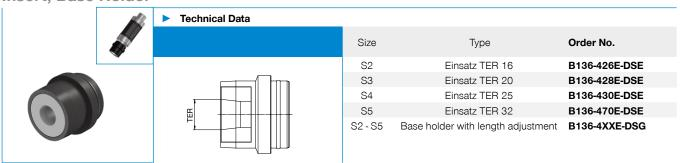


MISCELLANEOUS ACCESSORIES

Key Block DIN2097 | for milling arbor



Insert, Base Holder



Base holder and respective insert are needed

Additional accessories

- ▶ Diebold-shrinking devices with stored parameters for shrinking of the TER-collet chucks
- ► Fluid cooler FKS 03
- Adapter rings
- Additional accessories on request

Please contact our Customer Support Team.

BENZ MODULAR QUICK CHANGE SYSTEMS PRODUCT EXSAMPLES

► PRODUCT EXAMPLE

MACHINING CENTER

BENZ right angle head FORTE WWX 90° recessed, with Modular Quick Change System BENZ Solidfix® and HSK-A63 machine connection




► PRODUCT EXAMPLE

CNC LATHE

Radial tool with Modular Quick Change System BENZ CAPTO™, with VDI machine connection Sauter Trifix Revolver and fixed flange connection





USAGE NOTE GENERAL

The contents of this catalog are not legally binding and are intended solely for informational purposes. Any final agreement will be in the form of a written order confirmation from BENZ GmbH Werkzeugsysteme, which occurs only subject to the respective current General Terms and Conditions of Sale and Delivery of BENZ GmbH Werkzeugsysteme. These can be found online at **www.benz-tools.de**.

All of the products listed in this catalog are designed for their intended use, e.g. machines for precision machining. The recognized technical regulations for safety and professional work must be followed for use and installation.

Furthermore, the respective laws, guidelines from TÜV, guidelines from the respective trade association and VDE stipulations shall apply.

The technical data listed in this catalog must be observed by the user. The conditions of use may not fall below or exceed the specified data. If information is missing, it cannot be assumed that there are no upper or lower limits or no limitations for specific use cases. Consultation is required in these cases.

Disposal is not included in the price, which would have to be taken into account accordingly in the event of return to or disposal by BENZ GmbH Werkzeugsysteme.

TECHNICAL DATA AND FIGURES

The technical data and figures have been compiled with great care and to the best of our knowledge. We cannot guarantee that the information is up to date, correct or complete.

The specifications and information—such as figures, drawings, descriptions, dimensions, weights, materials, technical and other performance data and the described products and services—contained in general product descriptions, BENZ GmbH Werkzeugsysteme catalogs, brochures and price lists in any form are subject to change and may be modified or updated at any time without prior notification. They are binding only to the extent expressly specified in a contract or order confirmation. Slight deviations from such descriptive product information shall be considered approved and shall not affect fulfillment of agreements insofar as they are reasonable for the customer.

LIABILITY

Products from BENZ GmbH Werkzeugsysteme are subject to the German Product Liability Act. This catalog does not contain any guarantees, assurances of quality or procurement agreements for the products it depicts, neither expressly nor implied, including for the availability of products. Advertising statements relating to quality features, properties or applications for the products are not legally binding.

To the extent permitted by law, BENZ GmbH Werkzeugsysteme is exempt from any liability for direct or indirect damage, subsequent damage and requests of any kind or on any legal basis resulting from the use of information contained in this catalog.

TRADEMARK, COPYRIGHT AND REPRODUCTION

The depiction of commercial property rights in this catalog—such as brands, logos, registered trademarks or patents—does not include the granting of licenses or use rights. Their use is not permitted without the expressed written agreement of BENZ GmbH Werkzeugsysteme. All contents of this catalog are the intellectual property of BENZ GmbH Werkzeugsysteme. For the purposes of copyright, any unlawful use of intellectual property, including excerpts, is prohibited. Reprinting, copying or translating (including in the form of excerpts) are permitted only with the prior written consent of BENZ GmbH Werkzeugsysteme.

STANDARDS

BENZ GmbH Werkzeugsysteme has a quality management system certified in accordance with ISO 9001:2008. BENZ GmbH Werkzeugsysteme has an environmental management system certified in accordance with ISO 14001:2004.

USAGE NOTE INDIVIDUAL

DECLARATION OF INCORPORATION IN TERMS OF THE EC DIRECTIVE 2006/42/EC ON MACHINERY (ANNEX II 1 B)

We hereby declare that our products meet the basic requirements of the Machinery Directive 2006/42/EC as an incomplete machine to the extent that this is possible as part of delivery.

We also declare that the specific technical documents were produced in accordance with Annex VII Part B of this Directive. We undertake to provide the market supervisory bodies with versions of the incomplete machine's special documents via our documentation department should they have reason to request them.

The incomplete machine also satisfies the stipulations of EC Directive 2004/108/EC on electromagnetic compatibility. The protective goals of EC Directive 2006/95/EC regarding electronic equipment have been met.

The incomplete machine may only be commissioned if it has been ascertained, if applicable, that the machine or system in which the incomplete machine is to be installed satisfies the requirements of Directive 2006/42/EC on Machinery and an EC declaration of conformity has been drawn up in accordance with Annex II.

ARE YOU ALREADY FAMILIAR WITH OUR EXPERTISE? GET TO KNOW US!

- ► TEAMS OF EXPERTS WITH INDUSTRY EXPERIENCE
- ► LARGE INTERNATIONAL NETWORK THROUGH WORLD-WIDE LOCATIONS AND PARTNERS
- ► THE HIGHEST QUALITY FOR ALL PRODUCTS AND SERVICES
- ► PRECISE, CUSTOMER-SPECIFIC SOLUTIONS
- **▶ CONSTANT DEVELOPMENT OF OUR INDUSTRY EXPERTISE**

The contents and data are valid at the time of printing. Edition 04/2017
This catalogue was issued with great care and all specifications were checked for correctness. However, no liability is assumed for incorrect or incomplete information. BENZ GmbH Werkzeugsysteme reseves the right to make technical changes and improvements through continual further development of the products and services. All texts, images, representations and drawings in this catalogue are the property of BENZ GmbH Werkzeugsysteme and are protected by copyright. Any kind of reproduction, editing, modification, translation, filming or processing and saving in electronic systems is prohibited without the consent of BENZ GmbH Werkzeugsysteme.

BENZ GMBH WERKZEUGSYSTEME

BENZ PRECISION TOOLS PROVIDE REFINED SOLUTIONS, INNOVATIVE TECHNOLOGY AND THE HIGHEST LEVELS OF QUALITY IN PRECISION MACHINING.

CHALLENGE US. DISCOVER THE ENTIRE WORLD OF MACHINE TOOLING AND TOOLING TECHNOLOGY! IF YOU HAVE QUESTIONS ABOUT OUR TECHNOLOGY, WE WOULD BE HAPPY TO ANSWER THEM.

CONTACT

BENZ GmbH Werkzeugsysteme Im Mühlegrün 12 D-77716 Haslach T +49 7832 704-0 F +49 7832 704-8001 info@benz-tools.de

